


# Assembling Instruction SKU: ABMC2432

#### **Products List:**

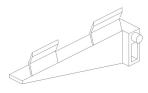








Tempered Glass Shelves(2pcs)



Shelves supports(4pcs)



Top Plate ( assemble on the cabinet by Supplier)(3pcs)



Bottom Plates(1pcs)

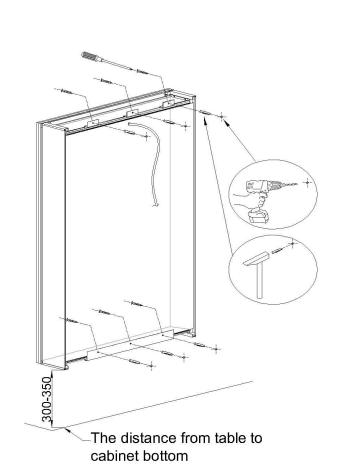


Screws/Thread Plugs(6pcs each)

## Assembling Cabinet (See Images 1)

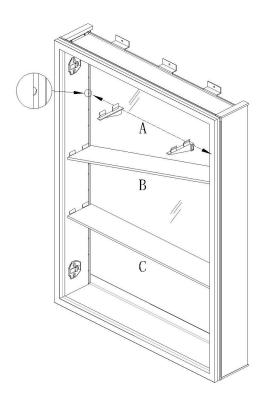
- 1. Fixing Bottom plate on the wall, make sure it is horizontal.
- 2. Put the cabinet on the bottom plate, and the bottom plate will lock the cabinet and support the cabinet
- 3. Then fixing the top plate, please note it must be horizontal.

#### **IMAGES 1**



## Assembling Glass shelves (See Images 2)

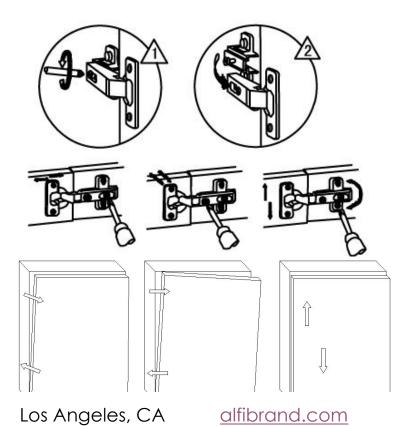
- 1. Please fixing according A-B-C
- 2. Please note left-right shelf supports should be accordance
- 3. Glass shelf should be slope in the cabinet when fixing the supports. Then please press the glass make sure it firm



**IMAGES 2** 

### Assemble & Disassemble & Adjust Hinge

The cabinet use clip hinge, assemble and disassemble is opposite. (See Images 3)



**IMAGES 3** 

323-732-4045